

FINCOFI

FIT & FINISH SPECIFICATAIONS

THE BUILDING



- Built by Truman Customer Choice Award Winner for highest consumer satisfaction
- Peace of mind provided through our comprehensive warranty program: 1 Year on Workmanship & Materials, 2 Year Warranty of Delivery & Distribution, Systems, 5 Year Building Envelope Coverage, and a 10 Year Structural Warranty
- · Concrete construction building with three high speed elevators and a spacious grand entrance lobby
- Energy efficient building design including mechanical and distribution systems
- Built-in smoke/heat detectors and in-suite water sprinkler system
- · Individual suite utility metering for maximum energy savings, coupled with individual thermostat for temperature control
- Painted, secured, and heated underground parkade
- Intercom and security monitoring system in lobby
- Front desk concierge with complimentary house-car service
- Over ±21,000 sq.ft. of total common area amenity space

THE DEVELOPER AND BUILDER RESERVE THE RIGHT TO MAKE MODIFICATIONS AND CHANGES TO THE BUILDING, ANY UNIT, PARKING AREA AND STORAGE AREA DESIGN, SPECIFICATIONS, FEATURES AND FLOOR PLANS IN ORDER TO MAINTAIN THE HIGH STANDARDS OF THIS DEVELOPMENT OR TO COMPLY WITH MUNICIPAL REQUIREMENTS. THE SQUARE FOOTAGE AND ROOM DIMENSIONS ARE BASED ON ARCHITECTURAL DRAWINGS AND MEASUREMENTS. THE LOCATION OF UTILITIES MAY NOT BE ACCURATELY DEPICTED HEREIN. FURNITURE LAYOUTS DEPICT STANDARD FURNISHING SIZES AND ARE INTENDED FOR REFERENCE ONLY. ALL SIZES AND DIMENSIONS ARE APPROXIMATE AND ACTUAL AREA AND DIMENSIONS MAY VARY FROM THE PRELIMINARY PLANS TO THE FINAL SURVEY, ERRORS AND OMISSIONS EXCEPTED, IN THE EVENT OF DISCREPANCY BETWEEN THE MARKETING DOCUMENTS AND THE PURCHASE CONTRACT, THE PURCHASE CONTRACT, WILL PREVAIL.





FIT & FINISH SPECIFICATAIONS

THE SUITES



- Beautifully appointed interiors by our award-winning interior design team with a choice of 2 timeless colour schemes
- Wide plank luxury vinyl flooring (LVP) and custom printed luxury vinyl tile (LVT)
- Approximately 9ft ceilings throughout suite (excluding dropped areas required for mechanical, plumbing and/or electrical)
- Energy efficient aluminum framed windows and oversize doors/patio sliders (as per plan)
- Air-conditioned suites with smart Universe WiFi enabled thermostat control
- Smart Plug USB plug jack connection, and TV / Telephone connections in principal area
- · Convenient in-suite Energy Star® front-load stacking washer and dryer centre, vented to the exterior with quick water shut off valve
- · Brilliant lighting with custom made LED contemporary light fixtures and pot lights throughout
- Smooth panel doors with levered anti-scuff door hardware
- Modern sleek line painted baseboards, door frames and casings
- Ample closet and storage shelving (as per plan)

THE DEVELOPER AND BUILDER RESERVE THE RIGHT TO MAKE MODIFICATIONS AND CHANGES TO THE BUILDING, ANY UNIT, PARKING AREA AND STORAGE AREA DESIGN, SPECIFICATIONS, FEATURES AND FLOOR PLANS IN ORDER TO MAINTAIN THE HIGH STANDARDS OF THIS DEVELOPMENT OR TO COMPLY WITH MUNICIPAL REQUIREMENTS. THE SQUARE FOOTAGE AND ROOM DIMENSIONS ARE BASED ON ARCHITECTURAL DRAWINGS AND MEASUREMENTS. THE LOCATION OF UTILITIES MAY NOT BE ACCURATELY DEPICTED HEREIN. FURNITURE LAYOUTS DEPICT STANDARD FURNISHING SIZES AND ARE INTENDED FOR REFERENCE ONLY. ALL SIZES AND DIMENSIONS ARE APPROXIMATE AND ACTUAL AREA AND DIMENSIONS MAY VARY FROM THE PRELIMINARY PLANS TO THE FINAL SURVEY, ERRORS AND OMISSIONS EXCEPTED, IN THE EVENT OF DISCREPANCY BETWEEN THE MARKETING DOCUMENTS AND THE PURCHASE CONTRACT, THE PURCHASE CONTRACT, WILL PREVAIL.





FIT & FINISH SPECIFICATAIONS





- Floor to ceiling ergonomic TRUspace® contemporary kitchen cabinetry by A.B. Cushing featuring premium finishes, accented by soft close door and drawer hardware and integrated storage
- Polished hard surface quartz eased edge countertops
- Stainless steel under-mount sink with industrial high arc pull out single lever faucet
- Contemporary full height quartz backsplashes
- Custom made brushed metal cabinet door hardware
- Versatile easy access cutlery drawer
- Deep drawer for pots and pan
- Appliance package including integrated panelled dishwasher & refrigerator, gas range, front-load washer & dryer (as per plan)





FIT & FINISH
SPECIFICATAIONS

THE
BATHROOMS





- Polished hard surface quartz eased edge countertops
- Modern square edge tubs with sloping lumbar support accented by contemporary tiles
- TRUspace® integrated storage cabinetry by A.B Cushing
- TRUspace® vanity design with maximum storage in mind
- Porcelain top mount sink
- Matching bathroom hardware and accessories
- Environmentally conscious fixtures, shower heads, and toilets
- Safety and pressure-balancing mixing valves for tub and showers
- 6mm glass shower door (as per plan)

THE DEVELOPER AND BUILDER RESERVE THE RIGHT TO MAKE MODIFICATIONS AND CHANGES TO THE BUILDING, ANY UNIT, PARKING AREA AND STORAGE AREA DESIGN, SPECIFICATIONS, FEATURES AND FLOOR PLANS IN ORDER TO MAINTAIN THE HIGH STANDARDS OF THIS DEVELOPMENT OR TO COMPLY WITH MUNICIPAL REQUIREMENTS. THE SQUARE FOOTAGE AND ROOM DIMENSIONS ARE BASED ON ARCHITECTURAL DRAWINGS AND MEASUREMENTS. THE LOCATION OF UTILITIES MAY NOT BE ACCURATELY DEPICTED HERRIN. FURTHER LAYOUTS DEPICT STANDARD FURNISHING SIZES AND ARE INTENDED FOR REFERENCE ONLY. ALL SIZES AND DIMENSIONS ARE APPROXIMATE AND ACTUAL AREA AND DIMENSIONS MAY VARY FROM THE PRELIMINARY PLANS TO THE FINAL SURVEY, ERRORS AND OMISSIONS EXCEPTED, IN THE EVENT OF DISCREPANCY BETWEEN THE MARKETING DOCUMENTS AND THE PURCHASE CONTRACT, WILL PREVAIL.





FIT & FINISH
SPECIFICATAIONS

THE HARDWARE



- 1. Door Style Lincoln Park
- **2. Door Hardware** 1948 Square Rose Lever
- 3. Base Finishing
 Baseboard & Casing
- **4. Bath Hardware** 1948 Square Towel Bar

- 5. Sink Faucet
 Delta Trinsic Bath
 Delta Trinsic Kitchen
- **6. Bath Fixtures**Delta Trinsic



THE DEVELOPER AND BUILDER RESERVE THE RIGHT TO MAKE MODIFICATIONS AND CHANGES TO THE BUILDING, ANY UNIT, PARKING AREA AND STORAGE AREA DESIGN, SPECIFICATIONS, FEATURES AND FLOOR PLANS IN ORDER TO MAINTAIN THE HIGH STANDARDS OF THIS DEVELOPMENT OR TO COMPLY WITH MUNICIPAL REQUIREMENTS. THE SQUARE FOOTAGE AND ROOM DIMENSIONS ARE BASED ON ARCHITECTURAL DRAWINGS AND MEASUREMENTS. THE LOCATION OF UTILITIES MAY NOT BE ACCURATELY DEPICTED HEREIN. FURNITURE LAYOUTS DEPICT STANDARD FURNISHING SIZES AND ARE INTENDED FOR REFERENCE ONLY. ALL, SIZES AND DIMENSIONS ARE APPROXIMATE AND ACTUAL AREA AND DIMENSIONS MAY VARY FROM THE PRELIMINARY PLANS TO THE FINAL SURVEY, ERRORS AND OMISSIONS EXCEPTED, IN THE EVENT OF DISCREPANCY BETWEEN THE MARKETING DOCUMENTS AND THE PURCHASE CONTRACT, THE PURCHASE CONTRACT, WILL PREVAIL.



FINCOFU

FIT & FINISH SPECIFICATAIONS

> THE APPLIANCES <700 SQ.FT. PLANS



1. Refrigerator Fisher & Paykel - 24" Built-in panel ready

with internal ice & water Model #RS2484WLUK

2. Gas Range Fisher & Paykel - 24"gas range & cooktop Model #OR24SDMBGX

3. OTR Microwave Whirlpool - 2.1 cu.ft. Model #YWMH54521]Z

4. Dishwasher Fisher & Paykel - 24"

Built-in panel ready Model #DW24U2I1

5. Washer & Dryer Whirlpool- Front-Load Washer & Dryer Model# YWED5620HW Model# WFW560CHW











FINCOFI

FIT & FINISH
SPECIFICATAIONS

THE
APPLIANCES
> 700 SQ.FT. PLANS



1. Refrigerator

Fisher & Paykel - 30" Built-in panel ready with bottom freezer Model #RS3084WRUK1

2. Gas Range

Fisher & Paykel - 30"gas range & cooktop *Model #0R30s*

3. Microwave

Whirlpool - 2.1 cu.ft.

Model #YWMH54521]Z

4. Dishwasher

Fisher & Paykel - 24" Built-in panel ready Model #DW24U2I1

5. Washer & Dryer

Whirlpool - Front-Load Washer & Dryer Model# WFW6620HC Model# WGD6620HC

















INTERIOR SELECTIONS

CHOOSE
COLOUR PALETTE

BLANC COLOUR

Flooring

- 1. LVP Divine Quest Willow XL
- 2. LVT Divine Passage Cleopatra (laundry/bathrooms)

Tile Backsplash

3. White Subway Tile (kitchen/bathroom)

Countertops

4. Quartz – GS Alaska Bianca White (kitchen / bathrooms)

Cabinetry

5. Super Matte White (kitchen)

Paint

6. Architectural White C2 - 516 (walls/trim)

NOIR COLOUR

Flooring

- 1. LVP Divine Quest Freshman
- 2. LVT Divine Passage Cleopatra (laundry/bathrooms)

Tile Backsplash

3. White Subway Tile (kitchen/bathroom)

Countertops

4. Quartz – GS Alaska Bianca White (kitchen / bathrooms)

Cabinetry

5. Super Matte Black (kitchen)

Paint

6. Architectural White C2 – 516 (walls/trim)



MARKETING DOCUMENTS AND THE PURCHASE CONTRACT, THE PURCHASE CONTRACT, WILL PREVAIL.



SELECTION: (Type NOIR or BLANC)

THE DEVELOPER AND BUILDER RESERVE THE RIGHT TO MAKE MODIFICATIONS AND CHANGES TO THE BUILDING, ANY UNIT, PARKING AREA AND STORAGE AREA DESIGN, SPECIFICATIONS, FEATURES AND FLOOR PLANS IN ORDER TO MAINTAIN THE HIGH STANDARDS OF THIS DEVELOPMENT OR TO COMPLY WITH MUNICIPAL REQUIREMENTS. THE SQUARE FOOTAGE AND ROOM DIMENSIONS ARE BASED ON ARCHITECTURAL DRAWINGS AND MEASUREMENTS. THE LOCATION OF UTILITIES MAY NOT BE ACCURATELY DEPICTED HERRIN, FURNITURE LAYOUTS DEPICT STANDARD FURNISHING SIZES AND ARE INTENDED FOR REFERENCE ONLY. ALL SIZES AND DIMENSIONS ARE APPROXIMATE AND ACTUAL AREA AND DIMENSIONS MAY VARY FROM THE PRELIMINARY PLANS TO THE FINAL SURVEY, ERRORS AND OMISSIONS EXCEPTED. IN THE EVENT OF DISCREPANCY BETWEEN THE




ON-SITE AMENITIES



ON-SITE
AMENITIES

FIRST LEVEL



1 Swimming Pool

Spin Studio

5 Dance Studio 7 Private Workspaces

9 Conference Room

2 Yoga Room

VR Fitness Room

6 Co-Work Space Podcast Studio

10 Fitness Centre

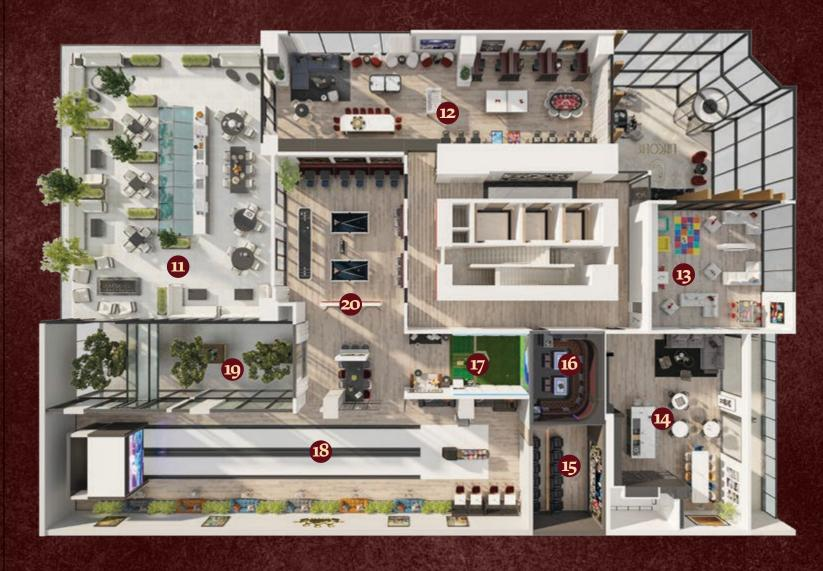
THE DEVELOPER AND BUILDER RESERVE THE RIGHT TO MAKE MODIFICATIONS AND CHANGES TO THE BUILDING, ANY UNIT, PARKING AREA AND STORAGE AREA DESIGN, SPECIFICATIONS, FEATURES AND FLOOR PLANS IN ORDER TO MAINTAIN THE HIGH STANDARDS OF THIS DEVELOPMENT OR TO COMPLY WITH MUNICIPAL REQUIREMENTS. THE SQUARE FOOTAGE AND ROOM DIMENSIONS ARE BASED ON ARCHITECTURAL DRAWINGS AND MEASUREMENTS. THE LOCATION OF UTILITIES MAY NOT BE ACCURATELY DEPICTED HEREIN, FUNDITURE LAYOUTS DEPICT STANDARD FUNDISHING SIZES, AND ARE INTENDED FOR REPERENCE ONLY. ALL SIZES AND DIMENSIONS ARE APPROXIMATE AND ACTUAL AREA AND DIMENSIONS MAY KAPF ROOM THE PRELIMINARY PLANS TO THE FINAL SURVEY, ERRORS AND OMISSIONS EXCEPTED, IN THE EVENT OF DISCREPANCY BETWEEN THE MARKETING DOCUMENTS AND THE PURCHASE CONTRACT, THE PURCHASE CONTRACT, WILL PREVAIL.





ON-SITE
AMENITIES

SECOND LEVEL



11 Outdoor Patio **13** Kids Zone **15** Movie Theatre 17 Golf Simulator **19** Winter Garden

12 Games Room **14** Host Kitchen **16** Karaoke Room 18
Bowling Alley

20 Sports Lounge

THE DEVELOPER AND BUILDER RESERVE THE RIGHT TO MAKE MODIFICATIONS AND CHANGES TO THE BUILDING, ANY UNIT, PARKING AREA AND STORAGE AREA DESIGN, SPECIFICATIONS, FEATURES AND FLOOR PLANS IN ORDER TO MAINTAIN THE HIGH STANDARDS OF THIS DEVELOPMENT OR TO COMPLY WITH MUNICIPAL REQUIREMENTS. THE SQUARE FOOTAGE AND ROOM DIMENSIONS ARE BASED ON ARCHITECTURAL DRAWINGS AND MEASUREMENTS. THE LOCATION OF UTILITIES MAY NOT BE ACCURATELY DEPICTED HERRIN. FURNITURE LAYOUTS DEPICT STANDARD FURNISHING SIZES AND ARE INTENDED FOR REPERENCE ONLY. ALL SIZES AND DIMENSIONS ARE APPROXIMATE AND ACTUAL AREA AND DIMENSIONS MAY VARY FROM THE PRELIMINARY PLANS TO THE FINAL SURVEY, ERRORS AND OMISSIONS EXCEPTED, IN THE EVENT OF DISCREPANCY BETWEEN THE MARKETING DOCUMENTS AND THE PURCHASE CONTRACT, THE PURCHASE CONTRACT, WILL PREVAIL.



FINCOFI

ON-SITE
AMENITIES




















THE DEVELOPER AND BUILDER RESERVE THE RIGHT TO MAKE MODIFICATIONS AND CHANGES TO THE BUILDING, ANY UNIT, PARKING AREA AND STORAGE AREA DESIGN, SPECIFICATIONS, FEATURES AND FLOOR PLANS IN ORDER TO MAINTAIN THE HIGH STANDARDS OF THIS DEVELOPMENT OR TO COMPLY WITH MUNICIPAL REQUIREMENTS. THE SQUARE FOOTAGE AND ROOM DIMENSIONS ARE BASED ON ARCHITECTURAL DRAWINGS AND MEASUREMENTS. THE LOCATION OF UTILITIES MAY NOT BE ACCURATELY DEPICTED HEREIN. FURNITURE LAYOUTS DEPICT STANDARD FURNISHING SIZES, AND ARE INTENDED FOR REFERENCE ONLY. ALL SIZES AND DIMENSIONS ARE APPROXIMATE AND ACTUAL AREA AND DIMENSIONS MAY VARY FROM THE PRELIMINARY PLANS TO THE FINAL SURVEY, ERRORS AND OMISSIONS EXCEPTED, IN THE EVENT OF DISCREPANCY BETWEEN THE MARKETING DOCUMENTS AND THE PURCHASE CONTRACT, THE PURCHASE CONTRACT, WILL PREVAIL.



ON-SITE
AMENITIES









THE DEVELOPER AND BUILDER RESERVE THE RIGHT TO MAKE MODIFICATIONS AND CHANGES TO THE BUILDING, ANY UNIT, PARKING AREA AND STORAGE AREA DESIGN, SPECIFICATIONS, FEATURES AND FLOOR PLANS IN ORDER TO MAINTAIN THE HIGH STANDARDS OF THIS DEVELOPMENT OR TO COMPLY WITH MUNICIPAL REQUIREMENTS. THE SQUARE FOOTAGE AND ROOM DIMENSIONS ARE BASED ON ARCHITECTURAL DRAWINGS AND MEASUREMENTS. THE LOCATION OF UTILITIES MAY NOT BE ACCURATELY DEPICTED HEREIN, FURNITURE LAYOUTS DEPICT STANDARD FURNISHING SIZES AND ARE INTENDED FOR REFERENCE ONLY. ALL SIZES AND DIMENSIONS ARE APPROXIMATE AND ACTUAL AREA AND DIMENSIONS MAY VARY FROM THE REMININARY PLANS TO THE FINAL SURVEY, ERRORS AND OMISSIONS EXCEPTED, IN THE EVENT OF DISCREPANCY BETWEEN THE MARKETING DOCUMENTS AND THE PURCHASE CONTRACT, WILL PREVAIL.

